

Available online at http://www.journalcra.com

INTERNATIONAL JOURNAL OF CURRENT RESEARCH

International Journal of Current Research Vol. 7, Issue, 09, pp.20693-20697, September, 2015

RESEARCH ARTICLE

DRUG UTILIZATION EVALUATION OF CARDIOVASCULAR DRUGS IN OUTPATIENT DEPARTMENT IN A TERTIARY CARE HOSPITAL: A DESCRIPTIVE OBSERVATIONAL STUDY

^{1,*}Vinodkumar, M., Ravishankar, K., Aswinichand, P., Satyanarayana, V., Manoj, G. H. R. R. and Bharath Kumar, A.

Department of Pharmacy Practice, Aditya Institute of Pharmaceutical Sciences and Research, Surampalem, Kakinada, Andhra Pradesh, India

ARTICLE INFO	ABSTRACT		
Article History: Received 22 nd June, 2015 Received in revised form 04 th July, 2015 Accepted 25 th August, 2015 Published online 30 th September, 2015 Key words: Drug use evaluation, Cardiovascular drugs, Defined Daily Dose, Prescribing indicators, Polypharmacy, Generic.	 Introduction: Drug Use Evaluation (DUE) is a system of ongoing, systematic, criteria-based evaluation of drug use that will help ensure that medicines are used appropriately (at the individual patient level). Methodology: It was an Observational Descriptive Study. Drug Utilization data was obtained from the prescriptions of the patients attending cardiology outpatient department in Government General Hospital. The data was collected and Defined Daily Dose of frequently prescribed drugs and prescribing indicators were assessed. 		
	 Results: Out of 569 patients, males and females were 287 and 282 respectively.51-60 years age group was commonly affected. Rural people were commonly affected than urban people. Hypertension was found to be major risk factor among the study participants. Coronary artery disease was the most commonly diagnosed disease. Clopidogrel, Atorvastatin, Isosorbide Dinitrate and Aspirin are most commonly prescribed. The average number of drugs per prescription was found to be 4.17. Percentage of drugs prescribed from National Essential Drugs list was 89.5%. The percentage of drugs prescribed by generic name was 72.8% Conclusion: The most commonly prescribed medications are Clopidogrel, Atorvastatin, Isosorbide Dinitrate and Aspirin. Polypharmacy was not observed. Percentage of drugs prescribed by Generic name should be improved. 		

Copyright © 2015 Vinodkumar et al. This is an open access article distributed under the Creative Commons Attribution License, which permits unrestricted use, distribution, and reproduction in any medium, provided the original work is properly cited.

Citation: Vinodkumar, M., Ravishankar, K., Aswinichand, P., Satyanarayana, V., Manoj, G. H. R. R., and Bharath Kumar, A., 2015. "Drug utilization evaluation of cardiovascular drugs in outpatient department in a tertiary care hospital: a descriptive observational study", *International Journal of Current Research*, 7, (9), 20693-20697.

INTRODUCTION

Cardiovascular diseases are the largest cause of mortality, accounting for around half of all deaths resulting from non communicable Diseases. Overall, Cardiovascular Diseases accounted for around one-fourth of all deaths in India in 2008. CVDs are expected to be the fastest growing chronic illnesses between 2005 and 2015, growing at 9.2% annually, and accounting for the second largest number of NCD patients after mental illnesses. A more worrying fact is that the incidences of CVDs have gone up significantly for people between the ages 25 and 69 to 24.8%, which means we are losing more productive people to these diseases (International Heart Protection Summit September 2011). In 2010, of all projected worldwide deaths, 23 million are expected to be because of cardiovascular diseases.

In fact, CVDs would be the single largest cause of death in the world accounting for more than a third of all deaths (Global Burden of Disease, 2004). For CVDs specifically, in 2005, the age standardized mortality rate for developing nations like India, China, and Brazil was between 300-450 per 100,000. whereas it was around 100-200 per 100,000 for developed countries like USA and Japan (Coronary Heart Diseases in India. Mark D Huffman, September 2011).Improved healthcare in India has increased the average life expectancy from 48.8 years in 1970 to 64.1 years in 2009 (Leeder et al., 2004), resulting in a growing aging population which faces an increased risk of heart diseases. Modifiable risk factors are those that can easily be changed to reduce the risk of the occurrence of the disease, while non-modifiable risk factors like age and genetic makeup can't be controlled. For example, the nutritional shift has moved a number of people to unhealthy eating habits. Between 1983 and 2004, while the per capita consumption of protein went down, the amount of fats intake increased by more than 25%, both in urban and rural

^{*}Corresponding author: Vinodkumar, M.

Department of Pharmacy Practice, Aditya Institute of Pharmaceutical Sciences and Research, Surampalem, Kakinada, Andhra Pradesh, India.

areas (Dreze et al., 2009). Smoking is a major cause of atherosclerosis a build-up of fatty substances in the arteries. A person's risk of heart attack greatly increases with the number of cigarettes he or she smokes. There is no safe amount of smoking. Smokers continue to increase their risk of heart attack the longer they smoke. People who smoke a pack of cigarettes a day have more than twice the risk of heart attack than non-smokers (Smoking and Heart Disease Clevel and Clinic). India is not just the diabetes capital of the world with more than 50 million patients, it also has the highest prevalence of metabolic syndrome and obesity - 20 million Indians are obese today with 70 million projected by 2025; 20% of Indians suffer from hypertension(Joshi SR et al., 2007). The urban poor and the rural people fall into a vicious cycle; already suffering from long term material deprivation, unhealthy living conditions, and high levels of stress, they are more prone to risky behaviour like smoking and drinking. Levels of smoking and drinking are the highest amongst the lowest income quintile in India (Denis Xavier et al., 2008). Drug use evaluation, sometimes referred to as drug utilization review, is a system of continuous, systematic, criteria-based drug evaluation that ensures the appropriate use of drugs. It is a method of obtaining information to identify problems related to drug use and if properly developed, it also provides a means of correcting the problem and thereby contributes to rational drug therapy (WHO, 2003).

Defined Daily Dose

Unit of measurement that estimates the proportion of patients within a community who receive a particular drug. Assumed average maintenance dose per day for a drug used for its main indication in adults (compliance is assumed).Proportion of the population that may receive treatment with a particular drug. Assuming that the duration of the study and the size of the sample adequately represented the population of patients visiting the hospital, drug utilization was expressed as DDD/1000/days (WHO, 1991)

DDD/1000/day=

 Total No. of disage units PRescribed z × Strength of dosage unit × 1000

 DDD × Duration of study × Total smaple size

DDD in Pharmacovigilance Studies

Adverse Drug Reaction = $\frac{\text{Frequency of ADR}}{\text{DDD}/1000 \text{ inhabitants/day}}$

DDDs Uses

- To describe and compare patterns of drug utilization
- To provide denominator data to estimate ADRs
- To perform epidemiological screening for problems in DU
- To monitor the effects of informational and regulatory activities

MATERIALS AND METHODS

The study was carried out at Government General Hospital, Kakinada which is 1050bedded tertiary care teaching hospital for duration of 4 months. It is a descriptive Cross sectional study. The project work was approved by the Institutional Ethical committee. Informed consent was waived since there is no interaction with the patient. All patients who are diagnosed with cardiovascular disease by the physician in the outpatient department were included in the study. Patients who are attending cardiology outpatient department but diagnosed with diseases other than cardiovascular in nature, Inpatients of cardiology ward, Patients who are not willing to cooperate were excluded from the study. The data required for the present study was acquired from the prescriptions and medical records of the patient. A data collection form which is very suitable for the present study was prepared .It consists of demographic data like age, patient O.P no., gender, area of residence ,risk factors present ,diagnosis ,list of drugs prescribed along with their doses .

RESULTS

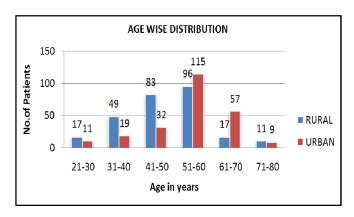


Fig 1. Age wise distribution

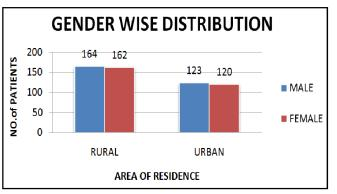


Fig 2. Gender wise Distribution

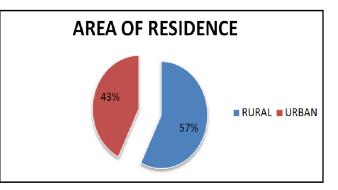


Fig.3. Area of Residence

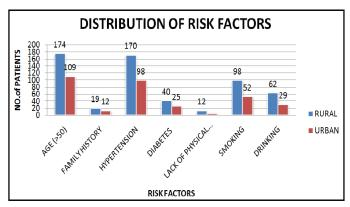


Fig.4. Distribution of Risk Factors

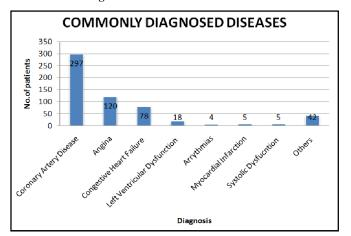


Fig.5. Commonly Diagnosed Diseases

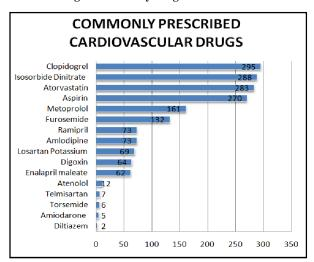


Fig. 6. Commonly Prescribed Cardiovascular Drugs

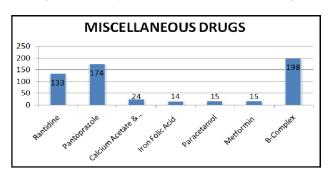


Fig.7. Miscellaneous drugs

Table 1. DDD of some cardiovascular drugs

Name of drug	ATC CODE	WHO DDD	Percentage	DDD/ 1000/DAY
Atorvastatin	C10AA05	20 mg	49.73%	4.14
Clopidogrel	B01AC04	75mg	51.84%	4.32
Isosorbide dinitrate	C01DA08	20mg	50.61%	4.21
Enalapril maleate	C09AA02	10mg	10.89%	4.54
Metoprolol	C07AB02	0.15g	28.29%	3.92
Furosemide	C03CA01	40mg	23.19%	1.93
Digoxin	C01AA05	0.25mg	11.24%	0.93
Ramipril	C09AA05	2.5mg	12.82%	21.08
Amlodipine	C08CA01	5mg	12.82%	1.06
Losartan	C09CA01	50mg	12.12%	0.6

Table 2. Prescribing Indicators

Average no. of Drugs/Prescription	4.17
Percentage of Drugs Prescribed by Generic Name	72.8%
Percentage of Drugs Prescribed From National Essential Drug	89.5%
List	

DISCUSSION

Age Wise Distribution

The age distribution of patients showed that patients of age group 51-60years constituted the highest number 16.87% and 20.21% in urban and rural population respectively. Similar findings with regards to age group were reported in studies conducted by Al-Junid et al. (2007), Farhana Afroj et al. (2012), and George et al. (2013). However, in a study conducted by Raj Kumar Venisetty et al. (2014), it was found that patients with age group of 60-66years were high in number. Some studies have also shown that South Asians acquire CHD at younger ages compared with other populations, and this appears to be explained by their higher levels of risk factors at younger ages (Joshi et al., 2007). The average life span has increased due to improvements in medical care; the rapidly ageing population, more prone to NCDs, will also fuel the growth of NCDs over the next few decades (Mark Huffman. 2011)

Gender Wise Distribution

In our present study Males (50.43%) were most commonly affected than Females (49.57%). However, there is less difference between the proportion of males and females suffering from cardiovascular diseases in our study. Similar findings were observed in studies conducted by Farhana Afroj et al. (2012), George et al. (2013), Abdul Muhit et al. (2012), Pranay Wal et al. (2013). But in a study conducted by Fahad Jibran Siyal et al. (2014) it was reported that Females were most commonly affected than males. Before age 55, women have a lower risk for CHD than men. Estrogen provides women with some protection against CHD before menopause. After age 55, however, the risk of CHD increases in both women and men (Who is at risk of heart disease, 2014). Gender differences in traditional risk factors, such as smoking, obesity, hypertension, high plasma total, and low high-density lipoprotein cholesterol (typically less favorable among men) explain only 40% of the variation in the gender ratios of CHD mortality in 24 countries (including Russia, Lithuania, and Poland)(Jackson R et al 1997) Unfortunately, similar analyses using psychosocial coronary risk factors are unavailable.

Area of Residence

In our present study, rural population (57%) was most commonly affected than urban population. However, in a similar studies conducted by Abdul Muhit et al. (2012), Zubair Khalid Labu et al. (2013), it was reported that urban population was most commonly affected. Given the issues of affordability, accessibility, and quality of healthcare, mortality rates from heart diseases are much higher in the economically underprivileged population. They tend to ignore the disease due to poor access to healthcare, high cost of treatment, social stigma, and low awareness. Seeking treatment would also mean missing wages and reduced productivity, and for those in rural settings, often an additional cost of transport to reach the nearest health facility (Global Burden of Disease. 2004). Data also suggests that although the prevalence rates of CVD in rural population will remain lower than that of urban populations, they will continue to increase reaching around 13.5% of the rural age group of 60-69 as compared to 22% of urban age group of 60-69. The prevalence rates among younger adults (40 years and above) are also likely to increase (Shraddha Chauhan et al., 2013)

Distribution of risk Factors

The most common risk factors (both in rural and urban) based on the frequency of occurrence in the present study are Age, Hypertension, Smoking, Alcohol, and Diabetes. In a similar study conducted by Pranay Wal et al. (2013) Hypertension was found to be the major risk factor apart from age. INTERHEART study reported that standard risk factors such as smoking, abnormal lipids, hypertension, diabetes, high waist-hip ratio, sedentary lifestyle, psychosocial stress, and a lack of consumption of fruit and vegetables explained more than 90% of acute CHD events in South Asians(Yusuf S et al., 2004). Smoking, another key risk factor, has also increased significantly. Around 14% of Indians smoke daily and increasingly younger people are taking up smoking. Smoking is a major cause of atherosclerosis, and doubles the chances of mortality from heart diseases (Smoking and Heart Disease, Clevel and Clinic). Socioeconomic determinants like improved access to healthcare, higher income levels and globalization, and urbanization drive increases in CVD risk factors (Global Burden of Disease, 2004). Between 1983 and 2004, while the per capita consumption of protein went down, the amount of fats intake increased by more than 25%, both in urban and rural areas (Dreze et al., 2009). This, coupled with reduced physical activity, gives rise to intermediate risk factors such as hypertension and obesity. The Jaipur Heart Watch studies in India evaluated multiple cardiovascular risk factors in urban middleclass subjects using a multiple cross-sectional study design over a 20-year period from 1991 to 2010. Over this period in these urban subjects, the prevalence of smoking declined, hypertension did not change significantly (due to increased awareness and treatment), while all other risk factors such as obesity, truncal obesity, hypercholesterolemia, diabetes and metabolic syndrome increased significantly(Gupta et al., 2012).

Commonly Diagnosed Diseases

The commonly diagnosed cardiovascular diseases are Coronary artery disease, Angina Pectoris and Congestive Heart

Failure which accounts for 52.1%, 21.1% and 13.7% cases respectively. Rapid socio-economic growth in developing countries is increasing exposure to risk factors for CADs, such as diabetes, dyslipidemia, hypertension and smoking (Okrainec *et al.*, 2004). Increasing rate of CAD mortality and the projected rise in CAD mortality for 2020 in the developing world necessitates immediate prevention and control measures (Reddy *et al.*, 1998). As per predictions from studies by the National Commission for Macroeconomics and Health, Government of India, the number of patients with CAD is set to increase over 60 million by 2015 (Indrayan, 2005).

Commonly Prescribed Cardiovascular drugs

Clopidogrel (51.8%) and Aspirin (47.4%) are most commonly used Antiplatelet. Similar findings were observed in studies conducted by Pranay Wal et al. (2013), Shazia et al. (2015), Md. Abdul Muhit et al. (2012), Md. Zubair Khalid Labu et al (2013) .The commonly used beta blocker was Metoprolol (28.2%). Similar findings were observed in studies conducted by Pranay Wal et al. (2013), Md. Abdul Muhit et al. (2012). The most commonly used Diuretics are Furosemide (23.19%) followed by Torsemide (1.05%). Similar findings were observed in study by Prasanna Kumar et al. (2015). The commonly prescribed Angiotensin Receptor Blocker was Losartan (12.1%) followed by Telmisartan (1.23%). The commonly used Angiotensin Converting Enzyme inhibitor was Ramipril (12.8%) followed by Enalapril (10.8%). Amlodipine (12.8%) was the commonly prescribed Calcium channel blocker. Similar findings were observed with Raj Kumar Venisetty et al. (2014). The commonly prescribed Organic Nitrate was Iso sorbide Dinitrate (50.6%). But in studies conducted by Abdul Muhit et al. (2012), Zubair Khalid Labu et al. (2013) Nitroglycerine was most commonly prescribed.

Conclusion

The most commonly prescribed medications are Clopidogrel, Atorvastatin, Isosorbide Dinitrate and Aspirin. Polypharmacy was not observed. Percentage of drugs prescribed by Generic name should be improved. The percentage of drugs prescribed form national Essential Drugs List was satisfactory but still have to be improved.

REFERENCES

- Abdul Muhit, Md. Obaidur Rahman, Sheikh Zahir Raihan, Muhammad Asaduzzaman, Mohammad Ahasanul Akbar, Nahid Sharmin and A. B. M Faroque, 2012, Cardiovascular disease prevalence and prescription patterns at a tertiary level hospital in Bangladesh. *Journal of Applied Pharmaceutical Science*, 02 (03): 80-84
- Cardiovascular diseases in India. Challenges and way ahead. International Heart Protection Summit September 2011. http://www2.deloitte.com/content/dam/Deloitte/in/Docume nts/life-sciences-health-care/in-lshc-cardio-noexp.pdf
- Coronary Heart Diseases in India. Mark D Huffman. Center for Chronic Disease Control. September 2011. http://sancd.org/uploads/pdf/factsheet_CHD.pdf
- Denis Xavier, Prem Pais, P. J. Devereaux, Changchun Xie, D. Prabhakaran, K. Srinath Reddy, Rajeev Gupta, Prashant Joshi, Prafulla Kerkar, S. Thanikachalam, K. K. Haridas, T. M. Jaison, Sudhir Naik, A. K. Maity, Salim Yusuf,

2008. On behalf of the CREATE registry investigators. Treatment and outcomes of acute coronary syndromes in India (CREATE): a prospective analysis of registry data. The Lancet, 371(9622): 1435-1442.

- Fahad Jibran Siyal, Abdullah Dayo, Jawaid Akbar Sial, Muhammad Ali Ghoto, Abdul Malik, Naheed Memon, Jibran Rajput, Riaz Ahmed Shaikh 2014. Prescription Trend of Challenging Problems in Cardiac Patients of Larkana Pakistan. Int. J. Pharm. Sci. Rev. Res., Jan – Feb, 24(1); 263-267
- Failure at a Tertiary Care Hospital. Sch. J. App. Med. Sci., 3(2E):857-862
- Farhana Afroj, Feroza Parveen, Ferdous Ara, Md Jalal Uddin Iqbal, Rekha Rani Saha, Rini Juliet Rozario, 2012. Patterns of Drug Utilization in Cardiology Department of a Tertiary Level Hospital in Bangladesh. *Bangladesh J Physiol Pharmacol*, 28(1and2):1-4.
- Food and Nutrition in India: Facts and interpretation. Dreze J, et al. Economic and Political Weekly, February 2009. http://

www.princeton.edu/~deaton/downloads/Food_and_Nutritio n_in_India_Facts_and_Interpretations.pdf

Global Burden of Disease. 2004 update 2008. World Health Organization.

Gupta, R., Gupta, S., Gupta, V. P., Agrawal, A., Gaur, K., Deedwania, P. C. 2012. Twenty-year trends in cardiovascular risk factors in India and influence of educational status. *Eur J Cardiovasc Prev Rehabil.*, Dec;19(6):1258-71

- Indrayan, A. Forecasting Vascular Disease Cases and Associated Mortality in India. Reports of the National Commission on Macroeconomics and Health. India: Ministry of Health and Family Welfare; 2005. www.whoindia.org/EN/
- Introduction to Drug Utilization Research .Drug Use Evaluation

http://apps.who.int/medicinedocs/en/d/Js4876e/4.6. html

- Jackson, R., Chambless, L., Higgins, M., et al. 1997. Gender differences in ischemic heart disease and risk factors in 46 communities: an ecologic analysis. Cardiovasc Risk Factors, 7:43–54.
- Jesso George, Padmini Devi, Deepak Y. Kamath, Naveen Anthony, Nitin S. Kunnoor, Sandra S. Sanil, 2013. Patterns and determinants of cardiovascular drug utilization in coronary care unit patients of a tertiary care hospital. *Journal of Cardiovascular Disease Research*, 4:214-221.
- Joshi, P., Islam, S., Pais, P., Reddy, S., Dorairaj, P., Kazmi, K., Pandey, M. R., Haque, S., Mendis, S., Rangarajan, S., Yusuf, S. 2007. Risk factors for early myocardial infarction in South Asians compared with individuals in other countries. *JAMA*, 297:286-294.

Joshi, S. R., Parikh, R. M. 2007. India--diabetes capital of the world: now heading towards hypertension. *J Assoc Physicians India*, 55: 323–324.

- Junid, S. M., Ezat, W. P.S., Surianti, S. 2007. Prescribing Patterns and Drug Cost Among Cardiovascular Patients in Hospital University Keban Saan Malaysia. *Med. J. Malaysia*, Vol.62, No.1. Leeder, S., Raymond, S., Greenberg, H. 2004. A Race against Time: The Challenge of Cardiovascular Disease in Developing Economies. New York: Columbia University.
- Okrainec, K., Banerjee, D. K., Eisenberg, M. J. 2004. Coronary artery disease in the developing world. *Am Heart* J., 148:7-15.
- Prasanna Kumar, B., Jewargi, Ravi D. Mala, 2015. Drug Utilization Study in Congestive Heart
- Reddy, K. S., Yusuf, S. 1998. Emerging epidemic of cardiovascular disease in developing countries. Circulation 97: 596-601.
- Section102/Section201_888.html.
- Shazia Alam, Prof. Baqir, S. Naqvi and Sidra Alam, 2015. A Study Of Drug Utilization In Unstable Angina/Nstemi Patients Admitted In Karachi, Pakistan. *World Journal of Pharmaceutical Research*, Vol 4, Issue 05, 13-22.

Shraddha Chauhan, Dr. Bani Tamber Aeri, 2013. Prevalence of cardiovascular disease in India and it is economic impact- A review. *International Journal of Scientific and Research Publications*, October, Volume 3, Issue 10:1-5.

- Shruthi Dawalji, Venkateshwarlu, K., Sridhar Thota, Praveen Kumar Venisetty, Raj Kumar Venisetty 2014. Prescribing Pattern in Coronary Artery Disease: A Prospective Study. *International Journal of Pharma Research and Review*, March 3(3):24-33
- Smoking and Heart Disease. Clevel and Clinic. http://my. clevelandclinic.org/heart/prevention/smoking/smoking_hrt ds. aspx
- Wal, P., Wal, A., Nair, V. R., Rai, A. K., Pandey, U. 2013. Management of coronary artery disease in a Tertiary Care Hospital. *J Basic Clin Pharma.*, 4:31-5.
- Who is at risk of heart disease, 2014. http://www.nhlbi. nih.gov/health/health-topics/topics/hdw/atrisk[accessesed on 15/7/2015]
 WHO, 1991. Collaborating Centre for Drug Statistics

Methodology. Guidelines for DDD. Oslo: WHO.

- Yusuf, S., Hawken, S., Ounpuu, S., Dans, T., Avezum, A, Lanas, F., McQueen, M., Budaj, A., Pais, P., Varigos, J., Lisheng, L. 2004. Effect of potentially modifiable risk factors associated with myocardial infarction in 52 countries (the INTERHEART study): case-control study. Lancet, 364: 937-952
- Zubair Khalid Labu, Razia Sultana, Md. Abdul Bake, Krishanu Sikder and Khurshid Jahan, 2013. Surveillance on prescribed cardiovascular drugs by generic names in Dhaka city of Bangladesh. *Int. J. of Pharm. and Life Sci.* (IJPLS), April: Vol. 4, Issue 4: 2511-2520.

20697
