

Available online at http://www.journalcra.com

International Journal of Current Research Vol. 3, Issue, 7, pp.120-124, July, 2011 INTERNATIONAL JOURNAL OF CURRENT RESEARCH

## **RESEARCH ARTICLE**

# AGROWASTE UTILIZATION AND PRODUCTION OF EXTRA CELLULAR ENDO XYLANASE BY *Penicillium janthinellum* MTCC 10889 IN SOLID STATE FERMENTATION

## Aditi Kundu and Rina Rani Ray\*

Microbiology Laboratory, Department of Zoology, Molecular Biology & Genetics, Presidency University, 86/1, College Street, Kolkata; 700 073, India

### ARTICLE INFO

# ABSTRACT

Article History: Received 18<sup>th</sup> April, 2011 Received in revised form 12<sup>th</sup> May, 2011 Accepted 9<sup>th</sup> June, 2011 Published online 16<sup>th</sup> July 2011

#### Key words:

Xylanase, Solid state fermentation, Agro wastes dried grass and rice straw, *Penicillium janthinellum*.

## INTRODUCTION

Large quantities of lignocellulosic wastes are generated through forestry, agricultural practices and industrial processes, particularly from agro-allied industries (Okafor et al., 2007) which generally accumulate in the environment and thereby cause pollution problem (Abu et al., 2000). Most of the wastes are disposed by burning; a practice considered as major factor in global warming (Levine, 1996) and is not successfully utilized as renewable source for enzyme production. But since last decade, there has been increasing research interest in the value of bio-sourced materials recovered from residual biomass (FitzPatrick et al., 2010) and agro wastes. The agro wastes being the enriched source of ligno cellulosic residues can be effectively used as the raw material for the commercial production of various value added materials by bringing about a significant reduction in the cost of production (Hahn-Hägerdal et al., 2006). Agricultural wastes include a diversity of grasses, rice and wheat straw and are hydrolyzed to fermentable sugars by ligno cellulolytic enzymes, of which endoxylanase (EC 3.2.1.8) attacks the main chain of xylans, a hemicellulosic fraction of higher plant cell walls (Burke et al., 1974). Hence endo xylanase becomes one of the important enzymes for their wide range of potent applications in different industries, like bio-pulping of wood (Eriksson, 1985; Eriksson and Kirk, 1985), pulp bleaching (Jurasek and Paice, 1988; Kantelinen et al., 1988.), treating

For cost effective production of endo xylanase, an enzyme of immense industrial importance, a fungal strain was isolated and identified as *Penicillium janthinellum*. The strain was found to ferment a number of agricultural residues in the solid state fermentation media, of which dried grass and rice straw showed promising results. The best concentration of these substrates was found to be 0.5% (w/v) and 1% (w/v) respectively at a moisture content of only 5-6%. The kinetics of endoxylanase production showed that highest enzyme production could be achieved within  $72^{nd}$  hours of cultivation at pH 6.0 and at  $27^{\circ}$ C. Amongst the nitrogen sources, peptone was found to be the best organic source for boosting up of the endo xylanase production. Among the metal ions tested,  $Mn^{2+}$  brought about a 1.15 fold increase in enzyme production in both dried grass and rice straw supplemented culture medium probably acting as a cofactor of the enzyme

Copy Right, IJCR, 2011, Academic Journals. All rights reserved

animal feed to increase digestibility (Wong et al., 1988), processing food to increase clarification (Biely, 1985), and converting ligno cellulosic substances into feed stocks and fuels (Eriksson, 1985; Jeffries, 1985; Kim et al., 2000). Although a number of micro organisms were reported to synthesize extra cellular endoxylanase (Goyal et al., 2008), filamentous fungi are attracting greater attention than bacteria as potential sources of plant cell wall hydrolyzing enzymes such as xylanases because they secrete high levels of the enzymes into the culture medium (Bakri et al, 2003; Berry and Paterson, 1990). Moreover the product titers produced in SSF of these fungi were reported to be many-fold higher than that from submerged culture. SSF also appears to possess several biotechnological advantages such as, higher product stability, operation simplicity, high productivity fermentation, less favorable for growth of contaminants and concentrated product formation (Gupta et al., 2001), lower catabolic repression, cultivation of microorganisms specialized for water-insoluble substrates or mixed cultivation of various fungi, and lower demand on sterility owing to the low water activity used in solid state fermentation (Camassola and Dillon, 2010). The present study was designed to investigate the potential use of two agro-wastes namely dried grass and rice straw as carbon sources for endo xylanase production by the strain of P.janthinellum PU 10 and to optimize various parameters for cost effective production of the enzyme.

<sup>\*</sup>Corresponding author: rina ray64@yahoo.co.in

### MATERIALS AND METHODS

**Microorganism:** The working strain, *Penicillium janthinellum* MTCC 10889 was isolated from the decaying vegetation enriched soil of West Bengal, India. The strain was identified and deposited to Microbial Type Culture Collection, India. The strain was maintained at 4° C on xylan (oat spelt)-agar medium.

**Chemicals:** All chemicals used were of analytical grade. All the substrates used were collected from agricultural wastes, dried, pulverized as 40 mesh particle size and were supplemented in the culture media in place of pure xylan.

**Cultivation of the strain in solid state fermentation medium (SSF):** The strain was cultivated in 50 mL Erlenmeyer flasks each containing 10 mL Basal Medium (BM)composed of (g L-1): peptone 0.9; (NH4)2HPO4 0.4; KCl 0.1; MgSO4.7H2O 0.1 and pure xylan from beechwood (Sigma) 0.5. (pH: 6) at 27°C.For SSF, the strain was cultured in 100 ml Erlenmeyer flasks containing totally dried substrates and salts (based on 10ml medium) moistened with 0.5 ml of distilled water at 27°C and the beech wood xylan (Sigma) was replaced by agro waste residues.

**Enzyme extraction and assay:** Cultures were picked up at different time intervals, sterile water was added to make up its final volume to make it equivalent to that of 10 ml LSF media, followed by a thorough cyclomixing and centrifugation at 10,000 rpm for 5 min at 4°C. The supernatant was used as the crude enzyme. To measure the activity of endoxylanase, the assay mixture (1ml) containing an equal volume of enzyme and 1 %( w/v) oat spelt xylan (Sigma, U.S.A) in 0.1(M) phosphate buffer (pH-6) was incubated at 60°C for 10 minutes. The reducing sugar released was measured by the dinitro salicylic acid method (Bernfeld, 1955) taking xylose as standard. Blanks were prepared with inactivated enzymes. One unit of endo xylanase was defined as the amount of enzyme that liberated 1 $\mu$  mole of xylose per ml per minute of reaction.

Optimization of different parameters for enzyme production: Fermentation period is important parameter for enzyme production by Penicillium janthinellum. With a view to replace beech wood xylan (Sigma), a costly substrate for xylanase production, various cheap and abundantly available agro wastes, namely dried grass and rice husk, master seed husk, orange beggase were supplemented as carbon source. The concentration of the agro wastes acting as the inducers was tested by varying their concentration (0.25-1.50% w/v). The effect of different temperature was studied by incubating the culture containing flasks at various temperatures (7-57°C). The strain was grown in different flasks containing media with various pH (4-9) to check the optimum pH for enzyme production. Similarly, the effect of nitrogen source and metal ions were studied by supplementing various organic and inorganic nitrogen sources (0.09% w/v) and different salts of metal ions (10 mg) in the culture medium. The effect of different moisture content was studied by incubating the culture containing flasks with initial moisture content of the substrate [1-7% (v/w)]. The effect of cultivation time was determined by picking up the culture containing flasks with optimized media at various time intervals (24-120 hours), followed by an assay of the enzyme activity.

### **RESULTS AND DISCUSSION**

**Bio potential of agrowastes for endo xylanase production:** Xylan being costly for large-scale production of xylanases, lignocellulosic materials can be used as cost-effective substrates for xylanase production (Haltrich *et al.*, 1996; Beg *et al.*, 2000). *Penicillium janthinellum* PU 10 MTCC 10889 was found to degrade various ligno cellulosic agro wastes. Biopotential of six agricultural wastes were evaluated in solid state fermentation for xylanolytic enzyme production by *Penicillium janthinellum* namely dried grass , rice straw , orange bagasse , sugar cane bagasse, mustard seed husk and jute fiber, among these wastes rice straw followed by dried grass was found to be the best substrate (Table 1) and hence rice straw and dried grass were used as the carbon source in subsequent experiments in place of expensive xylan.

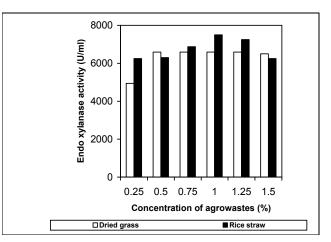


Fig 1. Effect of substrate concentration on endoxylanase production by *P. janthinellum* PU 10

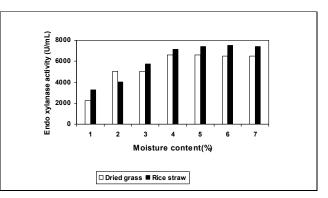


Fig 2. Effect of moisture concentration on endoxylanase production by *P. janthinellum* PU 10

Effect of concentration of agrowastes on endo xylanase production: The optimum concentration of rice straw and dried grass for endoxylanase production were found to be 1% (w/v) and 0.5%(w/v) respectively (Fig 1), further increase of which in the fermentation media reduced the enzyme production probably due to the adverse effect of higher load of nutrient supplements present in these substrates (Omojasola *et al.*, 2008) or as a result of hindrance of mass transfer of oxygen by higher amount of solid substrate.

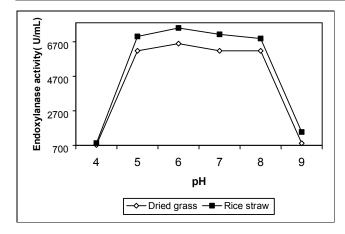


Fig 3. Effect of initial pH on the production of endoxylanase by *P. janthinellum* PU 10

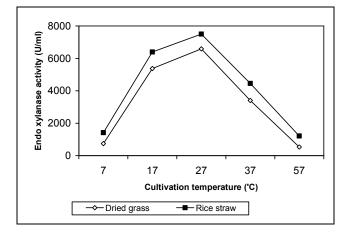


Fig 4. Effect of temperature on the production of endoxylanase by *P janthinellum* PU 10

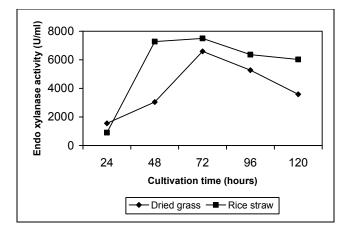


Fig 5. Effect of cultivation time on the production of endoxylanase by *P janthinellum* PU 10

Effect of moisture content on endo xylanase production: Initial moisture content is one of the key factors influencing xylanase production (Yang *et al*, 2006) and the endoxylanase production by the present strain sharply increased with increasing moisture content. The best production was found if the SSF media was moistened with 5% water in case of dried grass and 6 % in case of rice straw (Fig 3). But further increase in moisture content could no longer increase the enzyme yield.

Table 1. Inducing effect of various agro wastes on endoxylanase production from the SSF of *P. janthinellum* PU 10

| Carbon source        | Xylanase activity (U/ml) |
|----------------------|--------------------------|
| Pure xylan ( sigma ) | 4545                     |
| Dried grass          | 6590                     |
| Rice straw           | 7499                     |
| Jute fiber           | 1931                     |
| Master seed husk     | 4886                     |
| Orange begasse       | 1590                     |
| Sugar cane begasse   | 2386                     |

Table 2.Effect of nitrogen sources on endo xylanase production production from the SSF of *P. janthinellum* PU 10

| Nitrogen source (0.09%) | Xylanase activity (U/ml) |            |
|-------------------------|--------------------------|------------|
|                         | Dried grass              | Rice straw |
| Peptone                 | 6590                     | 7499       |
| Gelatin                 | 5649                     | 6933       |
| Tryptone                | 4472                     | 5333       |
| Urea                    | 6002                     | 8133       |
| Yeast extract           | 5884                     | 7466       |
| Ammonium chloride       | 6825                     | 6800       |

Cultivation time: 72 hrs.

Table 3. Effect of metal ions on endo xylanase production production from the SSF of *P. janthinellum* PU 10

| Metal ions  | Endoxylanase activity (U/ml) |            |
|---|------------------------------|------------|
| (0.1 % w/v)                                       | Dried grass                  | Rice straw |
| None  | 6590                         | 7499       |
| $Na^+$  | 5474                         | 7195       |
| K <sup>+</sup>                                    | 5981                         | 6275       |
| $Mg^{2+}$   | 5373                         | 6823       |
| Mn <sup>2+</sup>                                  | 7604                         | 8312       |
| Ca <sup>2+</sup>                                  | 6083                         | 7817       |
| Li <sup>2+</sup>                                  | 507                          | 993        |
| Cu <sup>2+</sup>                                  | 709                          | 2233       |
| $Pb^{2+}$   | 3548                         | 5459       |
| $Hg^{2+}$<br>Sn <sup>2+</sup><br>Sr <sup>2+</sup> | 405                          | 1240       |
| Sn <sup>2+</sup>                                  | ND                           | 868        |
| $Sr^{2+}$   | 6286                         | 7444       |
| Fe <sup>2+</sup>                                  | 5373                         | 5210       |
| EDTA  | 4258                         | 4590       |

Cultivation time: 72 hrs.

**Effect of initial pH on endo xylanase production:** To optimize the endoxylanase production, the SSF was carried out for 72 h at various pH ranging from 4.0 to 9.0. Although the enzyme production was stable at a pH range of 5-8, the best production was obtained both from dried grass and rice straw, when the initial pH was set at 6.0. Other xylanase producing strains of *P. janthinellum* showed varied pH preference for endoxylanase production (Rodrigues *et al*, 1999; Oliveira *et al*, 2004; Curotto *et al*, 1994) ranging from 4 to 7.

Effect of incubation temperature on endo xylanase production: To examine the effect of temperature on endo xylanase production by *Penicillium janthinellum* PU 10, the fungus was grown at various temperatures (7°C to 57°C). The maximum endoxylanase production from both rice husk and dried grass supplemented media was achieved at 27-28°C; a significant decline in endoxylanase activity was evident with further increase in temperature (Fig 4). Higher temperature severely affected the enzyme production, which may be due to the fact that with increase in temperature, sporulation is induced that hampers the mycelial growth in fungus. Although

some thermophilic fungi showed higher optimum temperature for growth and enzyme production (Yang *et al*, 2006) similar temperature preference for xylanase production was found in *Penicillium janthinellum* (Rahman *et al.*, 2003).

Effect of incubation time on xylanase production: The enzyme production kinetics showed that the maximal endoxylanase production by *Penicillium janthinellum* was acieved at  $72^{nd}$  hour of incubation. After that it rapidly decreased, probably due to the depletion of nutrients in the medium which stressed the fungal physiology resulting in the inactivation of secretary machinery of the enzymes (Nochure *et al.*, 1993). Goyal *et al.*, 2008 reported maize straw and jowar straw induced xylanase production took 14 to 17 days for maximum production, whereas *Streptomyces* sp OM 09 could produce maximum level of endoxylanase from dried grass within only 48<sup>th</sup> hour of growth (Ray, 2010).

Effect of nitrogen source on xylanase production: Various organic and inorganic nitrogen sources were used to test their effect on the productivity of endo xylanase. These included peptone, gelatin, tryptone, urea, yeast extract and NH<sub>4</sub>Cl at a concentration of 0.09% w/v. Table 2 indicates that among organic sources, peptone was the best source for enzyme production both from grass and rice straw supplemented media. On the other hand, urea enhanced enzyme production strongly in cultivation medium supplemented with rice straw than that of dried grass. But enzyme production was remarkably decreased in presence of urea, a report contrary to that of by *Aspergillus niger* (Acharya *et al.*, 2008).Unlike *Penicillium canescens*, (Bakri *et al.*, 2003) yeast extract could not enhance the enzyme production.

Effect of metal ions on endo xylanase production: Among the metal ions tested,  $Mn^{2+}$  brought about a 1.15 fold increase in enzyme production in both dried grass and rice straw supplemented culture medium probably acting as a cofactor of the enzyme. On the other hand, the addition of  $Sn^{2+}$ ,  $Hg^{2+}$ ,  $Li^{2+}$ ,  $Cu^{2+}$  reduced the enzyme activity probably through the destruction of the active site by denaturing the thiol groups present there (Table 3).

### CONCLUSION

The present work has established the potential of the newly isolated *Penicillium janthinellum* MTCC 10889 for endo xylanase production in SSF. High-level endo xylanase production by this strain in SSF than the other already reported strain of *Penicillium janthinellum* (Milagres *et al.*, 1993; Milagres and Rolf, 1994; Curotto *et al.*, 1994; Rodrigues *et al.*, 1999; Oliveira *et al.*, 2004) and the recently reported other strains of *Penicillium* sp (Camassola and Dillon, 2010; Bakri *et al.*, 2003) suggested that the working strain might be considered as a promising source for commercial production of endo xylanase. Further the ability of the strain to utilize agricultural residues like dried grass and rice straw would not only curtail the cost of enzyme production but help in successful disposition of agricultural wastes.

### ACKNOWLEDGEMENT

The authors are thankful to Defence Research and Development Organization (DRDO), New Delhi, India for the financial assistance.

### REFERENCE

- Abu, E.A., Onyenekwe, P.C., Ameh, D.A., Agbaji, A,S.and Ado S.A., 2000.Cellulase (E. C. 3. 2.1. 3) production from sorghum bran by *Aspergillus niger* SL 1: An assessment of pretreatment methods. *Proceedings of the International Conference on Biotechnology: Commercialization and Food security, Abuja, Nigeria.*, 153 – 159.
- Acharya, P. B., Acharya, D, K.,and Modi H, A., 2008. Optimization for cellulase production by *Aspergillus niger* using saw dust as substrate. *Afric. J. Biotechnol.*, 7 (22):4147-4152.
- Bakri, Y., Jacques, P and Thonart, P., 2003. Xylanase production by *Penicillium canescens* 10-10c in solid-state fermentation, *Appl Biochem Biotechnol*, 105 -108:737-48.
- Beg, Q.K., Bhushan, B., Kapoo, M.and Hoondal, G.S. 2000. Enhanced production of a thermo stable xylanase from *Streptomyces sp.* QG-11-3 and its application in biobleaching of eucalyptus kraft pulp, *Enzyme Microbial Technol.*, Oct1;27(7):459-466.
- Biely, P (1985). Microbial xylanolytic system, *Trends Biotechnol.*, 3: 286-290.
- Bernfeld, P., (1955). Amylases  $\alpha$  and  $\beta$ . Methods of Enzymol, 1: 149-150.
- Berry, D.R.and Paterson, A., (1990). Enzymes in Food Industry. In Enzyme Chemistry, Impact and applications, 2nd ed. CJ Suckling (Ed.). pp. 306-351.
- Burke, D., Kaufman, P., McNeil, M.and Albersheim, P., (1974). The Structure of Plant Cell Walls: VI. A Survey of the Walls of Suspension-cultured Monocots. *Plant Physiol.*, 54(1):109–115.
- Camassola M and Dillon AJ.(2010) Cellulases and xylanases production by Penicillium echinulatum grown on sugar cane bagasse in solid-state fermentation. *Appl Biochem Biotechnol.*, 162(7):1889-900.
- Curotto E, Concha M, Campos V, Milagres AM, Duran N.(1994). Production of extracellular xylanases by *Penicillium janthinellum*. Effect of selected growth conditions. *Appl Biochem Biotechnol.*, 48(2):107-16.
- Eriksson, K-EL, (1985). Swedish developments in biotechnology related to the pulp and paper industry, *Tech. Assoc.* Pulp Pap. Ind. 68: 46- 55.
- Eriksson, K-EL.and Kirk, T.K., (1985). Biopulping, biobleaching and treatment of kraft bleaching effluents with white-rot fungi. In C. W. Robinson(ed), *Comprehensive biotechnol*, Pergamon Press, Toronto, pp271-29.
- Fitzpatrick, M. C., Pressier, E. L., Porter ,A., Elkinton, J., Waller ,L. A., Carlin, B. P. and Ellison, A. M., 2010. Ecological boundary detection using Bayesian areal wombling. *Ecol.*, 91: 3448-3455.
- Goyal, Meenakshi., Kalra, K.L., Sareen ,V.K.and Soni,G. (2008). Xylanase production with xylan rich lignocellulosic wastes by a local soil isolate of *Tricoderma viride. Brazilian. J. Microbiol.* 39:535-541.
- Gupta, S., Kuhad, R.C., Bhushan, and Hoondal G.S. (2001). Improved xylanase production from a haloalkalophilic *Staphylococcus sp. SG-13* using inexpensive agricultural residues. *World. J. Microbiol.Biotechnol.* 17, 5-8.
- Hahn-Hägerdal, B., Galbe, M., Gorwa-Grauslund, M.F., Lidén, G.and Zacchi, G., (2006). Bio-ethanol – the fuel of tomorrow from the residues of today. *Trends in Biotechnol.*, 24, 549-556.

Haltrich D, Nidetzky B, Kulbe KD, Steiner W, Zupancic S (1996).Production of fungal xylanases. *Biores. Technol.*, 58: 137-161.

- Jeffries, T.W., (1985). Emerging technology for fermenting Dxylose. *Trends Biotechnol.*, 3: 208-212.
- Jurasek ,L.and Paice, M.G., (1988). Biological bleaching of pulp. In International pulp bleaching conference. Technical Association of the Pulp and Paper Industry, Atlanta, pp 11-13.
- Kantelinen, A., Ratto, M., Sundquist, J., Ranna, M., Viikari, L.and Linko. M., (1988). Hemicellulases and their potential role in bleaching. In International pulp bleaching conference. Technical Association of the Pulp and Paper Industry, Atlanta, pp 1-9.
- Kim ,J-H., Kim, S,C.and Nam, S,W., (2000). Constitutive overexpression of the endoxylanase gene in *Bacillus* subtilis, J. Microbiol. Biotechnol., 10:m551-553.
- Levine, J, S., (ed) (1996). Global Biomass Burning: Atmospheric, Climatic, and Biospheric Implications (Cambridge, MA: MIT Press)
- Milagres, A.M.F., Lynda, L.S. and Prade, R.A.1993 Characterization of xylanase production by a local isolate of *Penicillium janthinellum*, *Enz. Microbial. Technol.*, 15, (3), 248-253.
- Milagres, A. M.F. and Prade, R.A.1994. Production of xylanases from *Penicillium janthinellum* and its use in the recovery of cellulosic textile fibers. *Enz. Microbial. Technol.*, 16 : 627-632.
- Nochure, S.V., Roberts, M.F. and Demain, A.I., 1993, True cellulases production by *Clostridium thermocellum* grown on different carbon sources, *Biotech. Letters*, 15:641-646.
- Okafor, U. A., Emezue, T. N., Okochi, V. I. Onyegeme-Okerenta, B. M., and Nwodo- Chinedu, S., 2007. Xylanase production by *Penicillium chrysogenum* (PCL501) fermented on cellulosic wastes. *African .J. Biochem. Research*, 1 (4), pp. 048-053.

- Oliveira., Luciana, A., Benício, Barros, Neto Ana L. F., Porto.and Elias, B. Tambourgi., 2008. Extractive Cultivation of Xylanase by *Penicillium janthinellum* in a Poly (ethylene glycol)/Cashew-Nut Tree Gum Aqueous Two-Phase System. *Biotechnol. Prog*, 20, (6): 1880– 1884.
- Omosajola, P.F. and O.P. Jilan., 2008. Cellulase production by *Trichoderma longi, Aspergillus niger, Saccharomyces cerevisae* cultured on Waste Materials from orange. *Pak. J. Biol. Sci.*, 11: 2382-2388.
- Rahman, A. K., Sugitani, N., Hatsu ,M. and Takamizawa, K. ,2003. A role of xylanase, α-L- arabinofuranosidase, and xylosidase in xylan degradation. *Can.J .Microbiol.*, 49:58-64.
- Ray, R. R., 2010.Extra Cellular Endoxylanase Production from Solid State Fermentation of Dried Grass by *Streptomyces sp* OM 09. J. Exp. Sci., 1 (12): 33-36.
- Rodrigues, E. M., Milagres, A. M. F.and Pessoa, A., 1999. Selective recovery of xylanase from *Penicillium janthinellum* using BDBAC reversed micelles. *Acta Biotechnol.*, 19: 157–161.
- Wong, K.K.Y., Tan, L.U.L.and Saddler, J.N., (1988). Multiplicity of -1, 4 xylanase in micro organisms' functions and applications. *Microbiol. Rev.*, 52: 305-317.
- Yang ,S.Q., Yan Q.J., Jiang, Z.Q., Lia ,L.T., Tiana, H.M.and Wang ,Y.Z., (2006) . High-level of xylanase production by the thermophilic *Paecilomyces themophila J18* on wheat straw in solid-state fermentation. *Bioresource Technol.*, 97 1794–180.

\*\*\*\*\*\*